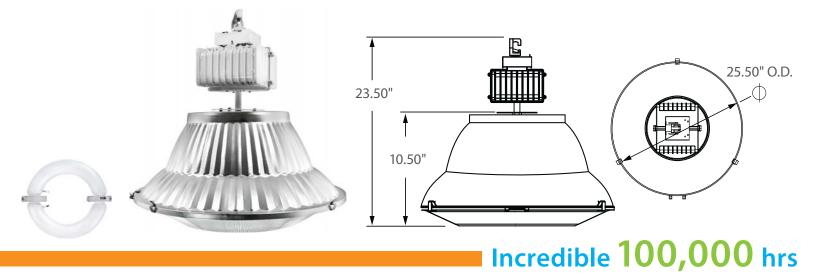


# **INDUCTION** 25" HIGH-BAY FIXTURES



### **GENERAL DESCRIPTION**

Neptun's Induction 25" Aluminum High-Bay fixtures combine architectural design and versatility to make it an excellent choice for new construction or retrofit applications. The 25" housing features a drop polycarbonate lens for increased light spread. It is offered in a variety of wattages to provide maximum flexibility in all types of applications. It can replace existing HID & HPS fixtures up to 1000W.

### APPLICATION

- · Warehouse Lighting
- Factory Lighting
- Retail Lighting
- Showroom Lighting
- Grocery Store Lighting
- Area & Storage Lighting
- · Gymnasium Lighting

## ORDERING INFORMATION

### STRUCTURE, MATERIALS, & FEATURES

- · 25" high reflectance Fluted Aluminum hood.
- Corrosion resistant die-cast aluminum gear box with white electrocoat finish.
- High efficiency, heat and impact resistant, UV protected, non yellowing polycarbonate drop lens included.
- · Inductively coupled circular induction bulb.
- High power factor, low THD electronic ballast with surge protection.
- Instant-On flicker-free Cold Start and Hot Re-Start.
- High quality glare-free light with high CRI above (83).
- Bright white light (5000°K) for greater visibility and safety.
- Advance phosphors for high lumen output and high lumen maintenance.
- Up to 20 year maintenance free operation.
- 10 Year Warranty.
- **Optional**: Bi-Level Dimming, 0-10V Dimming, Remote Monitoring and ON/ OFF Control.

Sample Number: 25200-FR-UNV-BL-DIM-850-MD-PL-C3 Custom options and accessories available. Please consult factory

Series	Wattage	Reflector	Voltage	Options	Color Temp	Accessories	Options	
-		-			-			
<b>25</b> = 25" High-Bay	<b>200</b> = 200 W <b>250</b> = 250 W <b>300</b> = 300 W <b>400</b> = 400 W <b>500</b> = 500 W	<b>FR</b> = Flutted Aluminum	<b>UNV</b> = 120-277 VAC <b>347V</b> = 347 VAC <b>480V</b> = 480 VAC	<b>BL-DIM</b> = Bi-Level Dimming <b>0-10VDIM</b> = 0-10V Dimming	<b>830</b> = 3000°K <b>841</b> = 4100°K <b>850</b> = 5000°K * * Standard	MD = Motion Detector DLH = Day Light Harvest Sensor	PL* = Polycarbonate Lens C3* = 3' Cord-No Plug (other lengths available by specifying cord length C6 = 6' cord) PC3 = 3' Cord with NEMA Plug (verify plug type when ordering)	





# *lightinnovations@work*™



# INDUCTION 25" HIGH-BAY FIXTURES

#### **PRODUCT INFORMATION**

Model No.	Description	Rated Watts	Input Watts	Initial Lumens	Universal Line Voltage (VAC)	Max Line Current (Amp) @ 120 - 277	THD	Power Factor	Weight
25200-FR-UNV	25" High-Bay Fixture	200	210	16,000	120-277	1.75-0.75	<10%	0.98	38 lbs
25250-FR-UNV	25" High-Bay Fixture	250	262	20,000	120-277	2.18-0.94	<10%	0.98	38 lbs
25300-FR-UNV*	25" High-Bay Fixture	300	315	24,000	120-277	2.62-1.31	<10%	0.98	40 lbs
25400-FR-UNV*	25" High-Bay Fixture	400	420	32,000	120-277	3.50-1.51	<10%	0.98	40 lbs
25500-FR-UNV*	25" High-Bay Fixture	500	525	40,000	120-277	4.37-1.89	<10%	0.98	40 lbs

\* Features dual bulbs & ballasts

#### SPECIFICATIONS

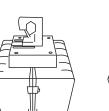
- Ballast Type
  Electronic
- Start Method ......InstantON Hot Re-start ......InstantON
- Universal Input Line Voltage ...... 120-277 VAC
- Input Line Frequency 50/60 Hz
  Lamp Operating Frequency 250 kHz
- Ballast Off-State Draw .....0 Watts
- Sound Rating ......Class A
- ANSI Surge Protection \_\_\_\_\_\_ Class A
  Lamp / Ballast System Life \_\_\_\_\_\_ 100,000 Hrs.
- Lumen Maintenance @75,000Hrs ......>70%

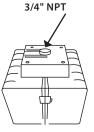
- Color Rendering Index (CRI) ......83
- Minimum Starting Temperature .....-20°F

- FCC Compliance ......Part 18, Subp. C
- · IP Rating ...... IP43
- Warranty 10 Year

### MOUNTING OPTIONS

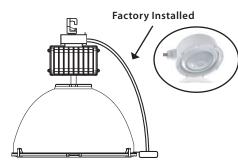
#### **PHOTOMETRICS** (See Complete IES File)



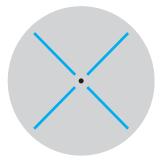


Hook Mount (Standard)

Pendant Mount



Motion Sensor (MD) Day Light Harvest Sensor (DLH)



**Type V Distribution** 

Neptun Light, Inc. reserves the right to change materials or modify the design of its product without notification as part of the company's continuing product improvement program. ©2002-2013 Neptun Light, Inc. All rights reserved.